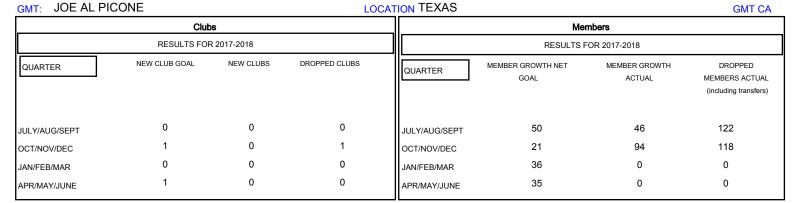
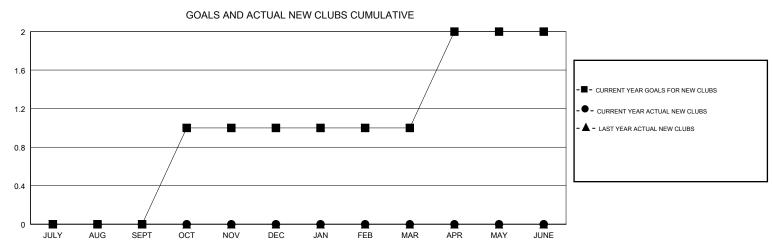


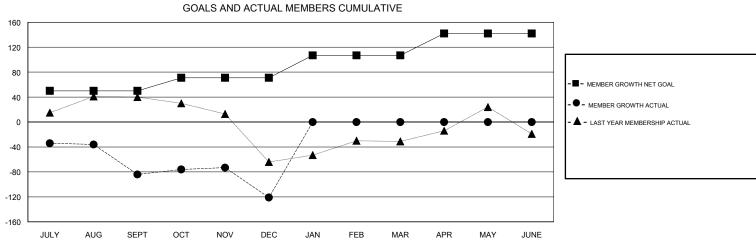
## MONTHLY MEMBERSHIP PROGRESS REPORT

District 2 S3

Results as of: 12/31/2017







DROPPED CLUBS: 1  DROPPED MEMBERS		29 CLUBS OF 52 ADDED 1 OR MORE NEW MEMBERS	GENDER DISTRIBUTION  MALE 1,210 (64.88%)  FEMALE 655 (35.12%)  Women Percentage Fiscal Year Goal: 36%	
DECEASED	12	CLICK HERE FOR CUMULATIVE  MEMBERSHIP DATA	TOTAL FAMILY UNIT MEMBERS	316
CLUB CANCELLED	11			100
OTHER	217		FAMILY MEMBERS PAYING HALF DUES	160
TOTAL	240		1	